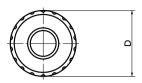
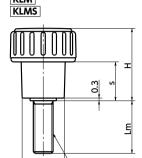
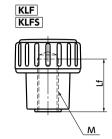
## KLM / KLMS / KLF / KLFS Long Dimple Knobs









- High quality / high-precision. Soft impression of matte black.
- Convenient long size.
- Types and thread part materials can be selected by a product code.

Product Code •11	Туре	Thread Part Material
KLM	Male Screw	Made of Steel
KLMS	Male Screw	Made of Stainless Steel
KLF	Female Screw	Made of Steel
KLFS	Female Screw	Made of Stainless Steel





MAN&MACHINE

## • Material/Finish

<ul><li>Material/Finish</li></ul>				<b>♠</b> RoHS
	KLM	KLMS	KLF	KLFS
Knob	Nylon 6 (Matte Black)	Nylon 6 (Matte Black)	Nylon 6 (Matte Black)	Nylon 6 (Matte Black)
Thread Part	SWCH10R Trivalent Chromate Treatment	SUSXM7	Steel Trivalent Chromate Treatment	SUS303

## **Dimensions**

KIM	KLMS	Male	Screw

KLM KLMS Male Screw Unit:mm								
Part Number		D <b>1</b> 2	M (Coarse)		Н	s	d	Mass (g)
Made of Steel			Nominal of Thread 🕙	Pitch	П	3	u	(g)
KLM-20-M5	KLMS-20-M5	20	M5	0.8	25	12	13	8 - 9
KLM-20-M6	KLMS-20-M6	20	M6	1	25	12	13	9 - 13
KLM-25-M5	KLMS-25-M5	25	M5	0.8	28	15	16	12 - 13
KLM-25-M6	KLMS-25-M6	25	M6	1	28	15	16	13 - 16
KLM-25-M8		25	M8	1.25	28	15	16	20 - 22
KLM-32-M6	KLMS-32-M6	32	M6	1	32	17	20	19 - 20
KLM-32-M8	KLMS-32-M8	32	M8	1.25	32	17	20	23 - 33
KLM-32-M10		32	M10	1.5	32	17	20	40 - 46

KLF KLFS Female So	crew

									Onit - mm
Part Number Made of Steel	Part Number	D <b>2</b>	M (Coarse)	M (Coarse)		н		d	Mass (g)
	Made of Stainless Steel	D Z	Nominal of Thread 🕙	Pitch	Lf	П	S	u	(g)
KLF-20-M5		20	M5	0.8	10	25	12	13	10
KLF-20-M6	KLFS-20-M6	20	M6	1	14	25	12	13	9
KLF-25-M5		25	M5	0.8	15	28	15	16	20
KLF-25-M6		25	M6	1	15	28	15	16	19
KLF-25-M8	KLFS-25-M8	25	M8	1.25	18	28	15	16	15
KLF-32-M6		32	M6	1	18	32	17	20	41
KLF-32-M8		32	M8	1.25	18	32	17	20	38
KLF-32-M10	KLFS-32-M10	32	M10	1.5	20	32	17	20	33

KLM Made of Steel KLMS Made of Stainless Steel

Part Number	Lm (mm) 4						
Male Screw	10	16	20	25	30	40	
KLM-20-M5	•	•	•				
KLM-20-M6	•	•	•		•		
KLM-25-M5			•	•			
KLM-25-M6		•	•	•	•		
KLM-25-M8			•	•			
KLM-32-M6			•	•			
KLM-32-M8		•	•	•	•	•	
KLM-32-M10					•	•	
KLMS-20-M5		•	•				
KLMS-20-M6	•	•	•				
KLMS-25-M5			•	•			
KLMS-25-M6		•	•	•			
KLMS-32-M6			•	•			
KLMS-32-M8		•	•	•			

• Part number specification

For male screw type, select 41 screw length Lm from the sizes marked with 

in the table.

Teleanroom Wash & Packaging → P20000 (14) Screw Combination → P20000 (15) Screw Length Adjustment → P20000 (25) Vibration Resistant → P20000 (25) Laser Marking → P200000 Please feel free to contact us Female screw only/ Add'l charge | Male screw only/ Add'l charge | Male screw only/ Add'l charge | Available / Add'l charge