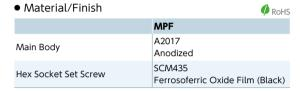
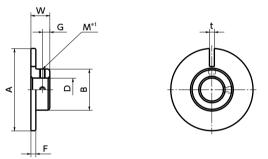
MPF Photo Sensor Flange

Structure



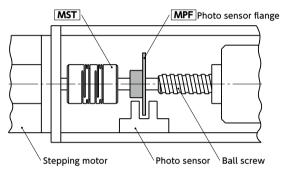




*1: In a case where the bore diameter is ϕ 4 or less, the set screw is used in only one place.



- Photo sensor flange for origin detection.
- Light weight and ultra small moment of inertia. High
- ullet Bore completed products. Bore diameter of $\phi 4$ to φ15.



• Products of special specifications including outside diameter of flange, slit width, bore diameter, material, and surface treatment can also be manufactured. Please contact our customer service.

	Dimensions															Jnit:mm				
	Part Number 1	Α	В	w	F	t	G	M	Moment *1 of Inertia (kg • m²)	Mass *1 (g)	Standard Bore Diameter (Dimensional Allowance H8) D 😢									
											4	5	6	6.35	8	9.525	10	12	14	15
	MPF-32	32	14	8	1.5	1.5	3.5	МЗ	5.1×10 ⁻⁷	5.2	•	•	•	•	•					
	MPF-40	40	20	10	1.5	2	4.5	МЗ	1.4×10 ⁻⁶	9.8	•	•	•	•	•	•	•	•		
	MPF-50	50	25	10	1.5	2.5	4.5	M4	3.5×10 ⁻⁶	15			•	•	•	•	•	•	•	•

- *1: These are values with max. bore diameter.
- All products are provided with hex socket set screws.
- Recommended tolerance for shaft diameters is h6 and h7.

• Part number specification



O Additional Keyway at Shaft Hole → P.xxxx Steamroom Wash & Packaging → P.xxxx Please feel free to contact us

Please feel free to contact us

Change to Stainless Steel Screw → P.xxxx Available / Add'l charge

